WINGD

X82-2.0

IMO Tier II/Tier III (SCR)

Cylinder bore:	820mm	
Piston stroke:	3375mm	
Speed:	58-84rpm	
Mean effective pressure at R1:	22.0bar	
Stroke/bore ratio:	4.12	

Rated power, principal dimensions and weights

Output in kW at 84rpm 58rpm Length A Dry mass Cyl. R1 **R2 R3** R4 mm tonnes 6 33000 24000 22800 16560 10426 805 7 38500 28000 26600 19320 11866 910 8 44000 32000 30400 22080 13306 1020 9 49500 36000 34200 24840 14746 1160

	B	С	D	
	5050	1800	12310	
Dimensions mm	F1	F2	F3	G
	15250	2700		

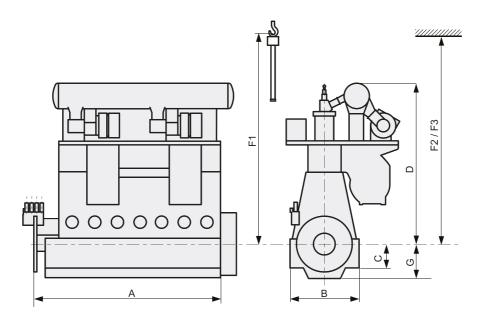
Brake specific consumption (BSFC) IN g/kWh

Rating point		R1	R2	R3	R4
BMEP, bar		22.0	16.0	22.0	16.0
	Delta Bypass Tuning, 100%				
BSFC (G/kWh)	power, Tier II	165.3	160.2	161.5	158.7

R1 BSFC (g/kWh),

Tier II	Power(%)				
	50	65	75	90	100

Rating point		R1	R2	R3	R4
Delta Bypass Tuning	159.2	157.0	156.8	159.6	165.3
Low-load Tuning	155.7	153.5	156.8	160.0	166.3



Engine Definitions and Notes

ISO Standard (ISO 3046-1) reference conditions

1.0 barTotal barometric pressure at R1

25°CSuction air temperature

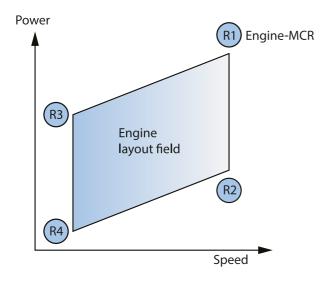
30%Relative humidity

25°CCooling water temperature before engine

Rating points

The engine layout fields for WinGD low-speed engines are defined by the power/speed rating points R1, R2, R3 and R4 (see diagram below).

R1, ok instead if applicable, is the nominal maximum continuous rating (MCR).



Any power and speed within the respective engine layout field may be selected as the Contracted-MCR (CMCR) point for an engine.

Dimensions and weights

- All dimensions and weights are not binding. For detailed information and updates, please visit: <u>www.wingd.com/en/engines/engine-</u> <u>types</u>

- AEngine length from the coupling flange to the end of the bedplate
- A*Engine length from the TC aft end to the end of the bedplate

BWidth of the engine seating

- CDist. from the centre of the crankshaft to the underside of the foot flange
- DDist. from the centre of the crankshaft to the highest point of the engine
- F1Min. height for vertical removal of the piston
- F2Min. height for vertical removal of the piston with double-jib crane
- F3Min. height for tilted removal of the piston with double-jib crane
- GDistance from the centre of the crankshaft to the lowest point of the engine
- The engine weight is a net value and excludes any liquids.

Fuel/energy consumption

All brake specific fuel consumptions (BSFC) and brake specific pilot fuel consumptions (BSPC) are quoted for fuel of lower calorific value 42.7 MJ/kg.

Brake specific gas consumptions (BSGC) are quoted for gas of lower calorific value 50.0 MJ/kg.

Brake specific energy consumptions (BSEC) for dual-fuel engines are based on energy delivered to the engine as gas and liquid fuel for one kilowatt hour mechanical power output.

For all WinGD low-speed diesel and dual-fuel engines stepwise tolerances have been introduced for the brake specific fuel and energy consumption (BSFC/BSEC) guarantee, referring to ISO standard reference conditions (ISO 15550 and 3046):

- +5% tolerance for 100% to 85% engine power
- +6% tolerance for <85% to 65% engine power
- +7% tolerance for <65% to 50% engine power

The BSFC/BSEC guarantee is possible at up to three power points between 50–100%.

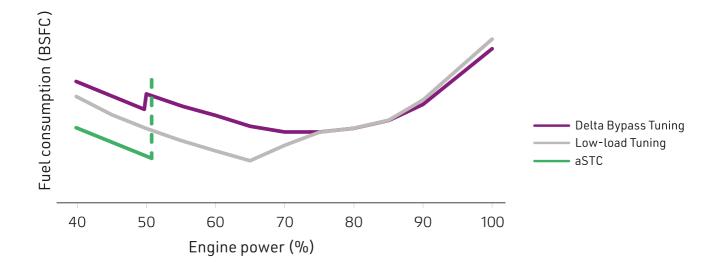
Available engine tunings

Delta Bypass Tuning and Low-load Tuning are available for certain WinGD low-speed diesel engines to provide optimum fuel consumption for different engine loads. Delta Bypass Tuning and Low-load Tuning focuses on reducing fuel consumption in the operating range below 90% or 75% engine power.

The advanced technology of Steam Production Control (SPC) can be added to the Low-load and Delta Bypass Tuning to increase the steam production, while keeping the overall fuel consumption at a minimum.

Dual tuning is available on request and in cooperation with classification societies.

Automated Sequential Turbocharging (aSTC) is available as an option for X82-2.0 and X92-B engines with multi-turbocharger configurations. aSTC significantly reduces the engine's consumption at low loads.



Engine Designation	
6X52DF-A	-S1.0
	Update level
	Technologylevel
	Application S: Short-stroke Blank: Others
	Fuel type application M: Methanol A: Ammonia Blank: Others
	Fuel type DF: Dual-fuel, Blank: Standard engine
	Bore size (cm)
	Engine type
	Number of cylinders

Example engine designation 6X52DF-A-S1.0 representing a WinGD 6 cylinder, shortstroke engine for dual-fuel operation with ammonia and diesel.

All data provided in this booklet is for information purposes only, explicitly non-binding and subject to change without notice. The General Technical Data (GTD) program provides up-to-date information on WinGD low-speed engines.

When referring to specific engines, the data may be subject to changes. These will be assessed individually according to the particular characteristic of each project.

 $\mathsf{WinGD}^{\circledast}$ is a registered trademark. © Copyright 2024 $\mathsf{WinGD}.$